









# 2015 Executive Budget Overview Director Jamie Clover Adams

### February 18, 2014















### MDARD's Mission, Goals, and Priorities

Michigan's Food and Agriculture

2014 Accomplishments

Industry

2015 Executive Budget





## Michigan Food & Agriculture Industry







lichigan Department of

Contributes \$96 billion\* annually to the state's economy

- Employs 923,000 Michigan residents (22 percent of people working in Michigan)
- Leads the nation in production of 17 commodities

\* Unpublished estimate based on CPI.



## **MDARD** Mission







The Michigan Department of **Agriculture and Rural Development's** (MDARD) mission is to assure the food safety, agricultural, environmental, and economic interests of the people of the State of Michigan are met through service, partnership, and collaboration.





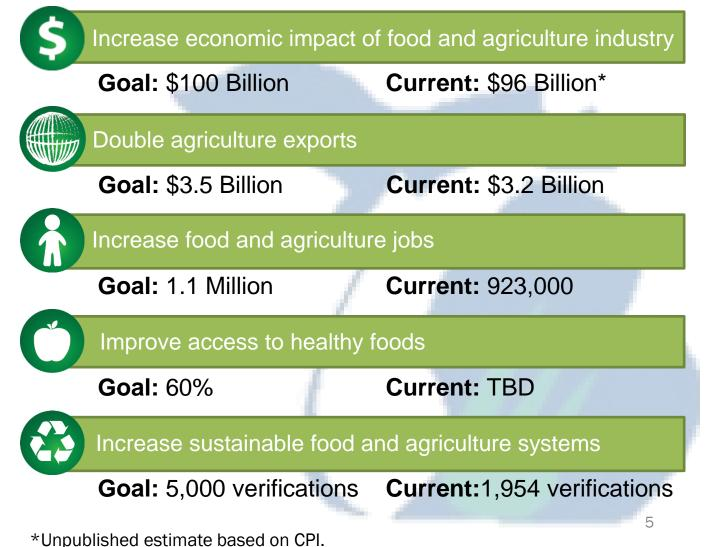








## Goals





## **Priorities**





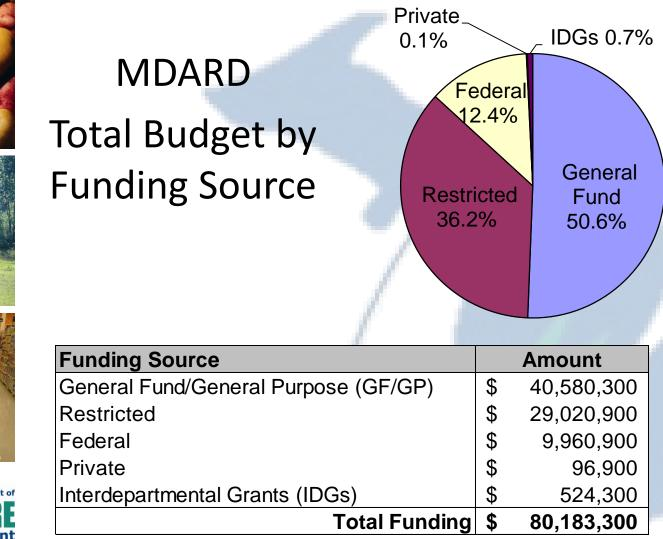




- Assure Food Safety
- Protect Animal and Plant Health
- Sustain Environmental Stewardship
- Provide Consumer Protection
- Enable Rural Development



### **2014 Budget** (Oct 1, 2013 – Sept 30, 2014)



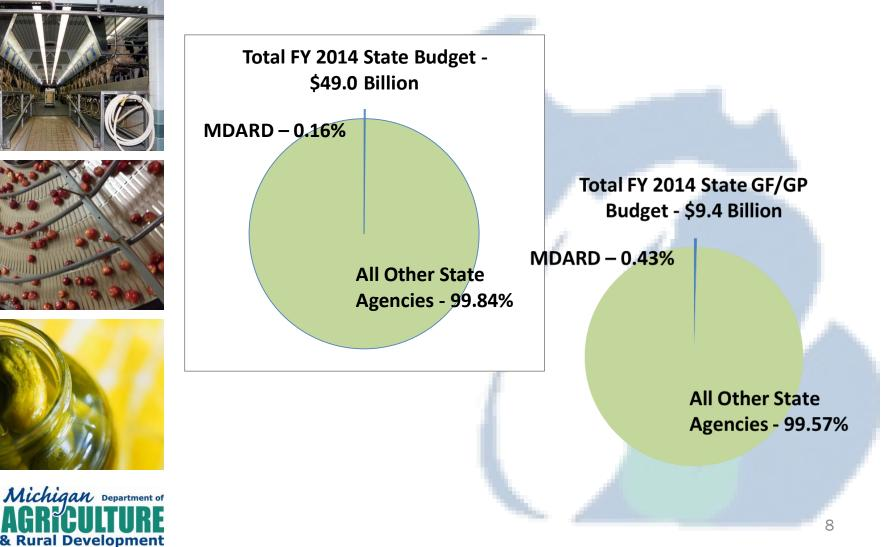
7



Michigan Department of AGRICULTURE & Rural Development



## 2014 State of Michigan Budget





2014 Budget Accomplishments









- Qualified Forest Program
- Food and Agriculture Industry Growth Initiative
- Agriculture Economic Development
- Pesticide and Plant Pest Management
- County Fair Grants



### **2015 Proposed Budget** (Oct 1, 2014 – Sept 30, 2015)

Privata









MDARD FY 2015 OIL			0.4%
Proposed Budget	$\frown$	ederal	
by Funding Source		1.2% Gene	eral
Res 33	stric 3.9%		
			7.4
Funding Source	•	Amount	1. C
General Fund/General Purpose (GF/GP	-	44,876,200	
Restricted	\$	28,003,400	
Federal	\$	9,198,300	
Private	\$	98,300	
Interdepartmental Grants (IDGs)	\$	318,100	
Total Funding	\$	82,494,300	10



# 2015 Budget Program Enhancements










#### Food & Dairy Safety Improvement Initiative - \$1.8 million

- Maintain safety of the food supply to ensure success and growth in the food and ag sector
- Increase monthly compliance rate of licensed food establishments from 55% to 85%
- Supports growing demand in the dairy industry
- Supports Governor's Health & Wellness Initiative
- Additional 8 food inspection staff
- Additional 4 dairy inspection staff











# 2015 Budget Program Enhancements

DTMB IT Investment Fund: Departmentwide Licensing & Inspection System-\$3.8 million

- Proposed web-based system to improve customer service to licensees and registrants
- Cooperative effort with DTMB partners
- Funding will replace more than 20 IT legacy systems
- Improve data collection and enhance data sharing
- Mobile device pilot project identified savings of 30-40 minutes per day for field inspection staff
- Funding allocated over two fiscal years: \$2 million in FY 2015 and \$1.8 million in FY 2016



# 2015 Budget Adjustments









#### **Continuation Funding:**

- Food and Agriculture Growth Initiative \$2 million GF/GP
- Qualified Forest Program \$2.5 million GF/GP
- Pesticide and Plant Pest Management -\$800,000 GF/GP





# 2015 Budget Adjustments









#### **Budget Adjustments:**

- Farmland Preservation Reduction of \$724,500 Restricted Authority
- Ottawa County Water Resources Study Eliminate \$300,000 one time GF/GP funding



## **QOL** Collaborative Initiative









### QOL Invasive Species Initiative – \$6 million

- Multi-department (DEQ,DNR,MDARD) initiative
- Purpose is to prevent, detect and manage terrestrial and aquatic invasive species
- Implementation of key elements of Michigan's Aquatic Invasive Species Management Plan
- Develop statewide terrestrial invasive species management plan



## **Questions?**

