Michigan Department of State

Budget Presentation, Fiscal Year 2019



Department of State

Oldest and most public-facing department (131 branch offices)

Secretary of State

Elected to four-year term (constitutional & statutory duties)

Operational Structure

- Executive Office
- Customer Services, Department Services, and Legal Services
- Bureau of Elections

Revenue and Budget

- Over \$2 Billion Collected Annually
- FY19 Recommended Budget: \$254.7 Million
- \$18.5 Million (7.2%) in GF/GP Funding
- Represents .2% of State GF/GP



Role of the Department

Driver Licensing & Vehicle Registrations

Elections & Campaign Finance Administration

- Regulatory & Consumer Protection
- Office of the Great Seal
- Uniform Commercial Code
- Traffic Safety Awareness
- Organ Donation Promotion



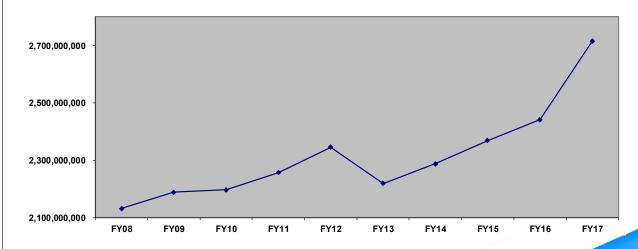


MDOS Revenue Collection

A historical fiscal year snapshot

	Total Fees	Increase/	
Fiscal Year	Collected	(Decrease)	% Change
FY17	\$2,714,001,785	\$272,995,644	11.2%
FY16	\$2,441,006,141	\$72,206,214	3.0%
FY15	\$2,368,799,927	\$81,150,352	3.5%
FY14	\$2,287,649,575	\$68,857,742	3.1%
FY13	\$2,218,791,833	(\$126,266,273)	-5.4%
FY12	\$2,345,058,106	\$88,834,860	3.9%
FY11	\$2,256,223,246	\$59,678,849	2.7%
FY10	\$2,196,544,397	\$8,462,101	0.4%
FY09	\$2,188,082,296	\$56,379,247	2.6%
FY08	\$2,131,703,049		

History of Revenues Collected by Fiscal Year

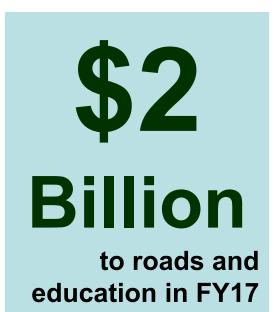






MDOS FY17 Disbursements

Agency	Amount
Transportation	\$ 1,257,408,034
Education	773,870,032
General Fund	388,649,356
Department of State	217,829,385
Natural Resources	35,797,218
State Police	29,069,775
Environmental Quality	5,480,933
Supreme Court	2,265,978
Licensing & Regulatory Affairs	1,999,349
Agriculture	1,000,000
Treasury	298,850
Health & Human Services	161,410
State Housing Development Authority	120,290
Technology, Management & Budget	51,175
Total Collections	\$ 2,714,001,785





MDOS Historical Ratio of Revenues to Expenditures

Fiscal Year	Revenue Collections	Expended (AY)	Ratio	General Fund Collections
FY17	\$2,714,001,785	\$240,941,650	8.9%	\$388,649,356
FY16	\$2,441,006,141	\$223,879,735	9.2%	\$368,398,612
FY15	\$2,368,799,927	\$218,115,575	9.2%	\$359,683,317
FY14	\$2,287,649,575	\$206,756,259	9.0%	\$348,795,093
FY13	\$2,218,791,833	\$196,576,300	8.9%	\$340,528,237
FY12	\$2,345,058,106	\$192,477,300	8.2%	\$328,111,642
FY11	\$2,256,223,246	\$182,401,600	8.1%	\$314,009,823
FY10	\$2,196,544,397	\$181,619,200	8.3%	\$309,064,417
FY09	\$2,188,082,296	\$183,215,400	8.4%	\$315,224,958
FY08	\$2,132,332,864	\$195,665,000	9.2%	\$303,040,371
FY07	\$2,145,484,969	\$190,384,800	8.9%	\$307,417,726

8.9%

of FY17 Revenue used for MDOS Operations

Note: FY07 through FY17 do not include the Help America Vote Act work projects



Michigan Department of State

FY 2019 Governor's Recommendation Summary

Fiscal Year 2018 Appropriation
Fiscal Year 2019 Governor's Recommendation

\$249,358,500 \$254,662,800

Program Increases

■ Maintain CDL Testing Kiosks \$500,000 \$500.000

Current Services Baseline Adjustments

■ Driver License Contract Increase \$925,000
 ■ IT IDG Authorization Increase \$800,000
 ■ Standard Economic Adjustments \$3,079,300
 (\$475,600 GF/GP; \$2,603,700 Restricted)
 \$4,804,300

Total Increase \$5,304,300

Note: \$1,148,300 GF Reduction - Replaced with Restricted Revenue



FY19 Governor's Recommendation

CDL Testing Kiosk Maintenance – \$500K

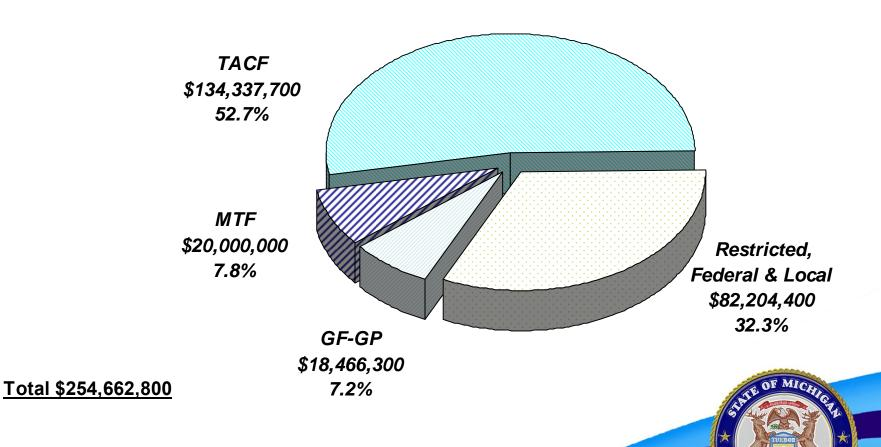
- Program Supported by Federal Grant since 2006
- Grant Funding is No Longer Available for this Purpose
- More Cost Effective than Administering Paper Tests
- Prevents Fraud
- Provides Better Customer Service
- 484 CDL Testing Kiosks in 131 Branch Offices

Current Services Baseline Adjustments

- Driver License Contract Increase \$925K
- IT Budget Request to Cover Increased Costs \$800K
- Standard Economic Adjustments \$3M

MDOS Funding Sources

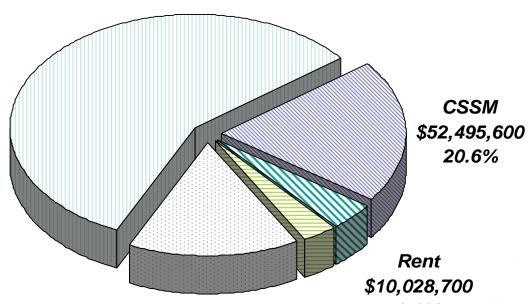
FY 2019 Budget



Major Spending Categories

MDOS FY 2019 Budget

Salaries & Wages \$146,135,100 57.4%



Total \$254,662,800

Information Technology \$38,446,900 15.1% Postage \$7,556,500 3%



MDOS Top Ten Performance Measures

Department Name: MDOS Executive/Director: M. Senyko Period: December 2017 December 2017 Metric Trend Target Current Previous Customer/Constituent 6:00 6:40 8:20 Information Center average response time Percent of favorable comment cards 85% 85.9% 85.9% Percent of transactions performed at ExpressSOS (online) 13% 12% Percent of transactions performed in channels alternative to ExpressSOS in RBM/SST's 15% 16% 15% Average number of calendar days to issue standard driver licenses 8 3.2 3.1 100% Branch office computer system availability 98% 100% Average number of calendar days to issue standard vehicle titles 6 4 4 Internal Business Process Percent of dealer license applicants who are free of major violations in their first year of >90% 96.1% 87.5% licensing Elections Oversight 10% Voter Participation—Number of Military and Overseas Ballots Cast (November 2017 increase over 293,318 N/A election) 2 year cycle Voter Registration 100% 95% 95% *Current numbers per November 2017 election

90% or more than target value

Between 90% and 75% of target value

Below 75% of target value

MDOS Quick Fact Sheet

Fiscal Year 2017

Customer Service and Operations

- 1,556 employees (average for FY17), down 25% from FY02
- 131 branch offices, down from 177 in FY01

Branch Transactions (FY17)

- 12.6 million transactions (50,000 per day)
- 527,534 change of address transactions
- 189,234 Saturday transactions
- 2.1 million MI-TIME Line customers

Online Transactions (FY17) - ExpressSOS.com and Legacy site

- 2.2 million online transactions
- 1.3 million tab renewals
- 178,699 driver license renewals

Other Transactions (FY17)

- 807,255 tab renewals via 79 self-service kiosks (up 75% from FY12)
- 1.61 million renewals by mail (down 10% from FY16)
- 15,488 calls and 1,168 email inquiries weekly
- 3,098 average daily calls on the public toll-free line

Organ Donor Registry

- More than 2.7 million names added to Michigan's organ donor registry
- 311,488 names added in FY17

The Secretary of State oversees 30 million vehicle records and processes nearly 10 million vehicle registrations.

Points of Service Transaction

