# Michigan Gaming Control Board



"The Michigan Gaming Control Board shall ensure the conduct of fair and honest gaming to protect the interests of the citizens of the State of Michigan."

#### Commercial casinos (1997)

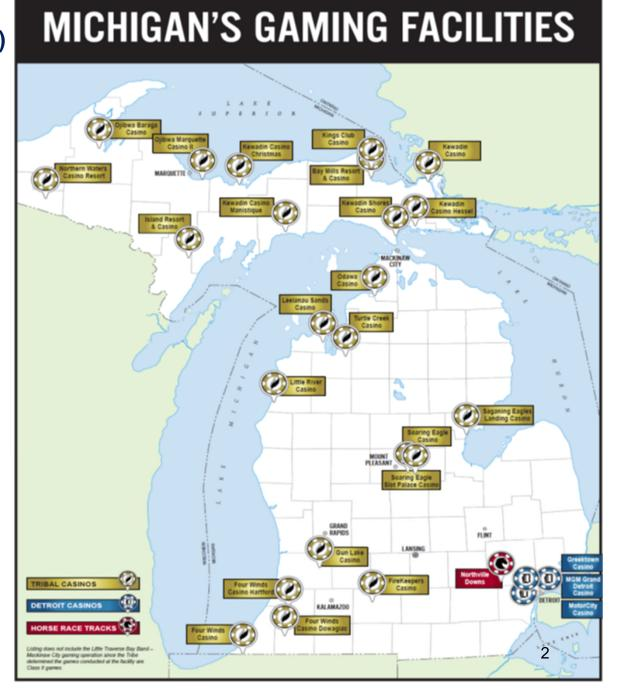
- Licensing
   Occupational and Entity
- Enforcement

Ensure compliance with the Gaming Control & Revenue Act and monitor casino internal controls

Audit

Verification of tax payments, purchasing and operations

- Oversight of tribal gaming compacts (1999)
- Licensing and regulation of live horse racing (2010)
- Licensing and regulation of charitable gaming millionaire party events (2012)





The three Detroit casinos during 2018 reported a historic \$1.44 billion in annual revenue, which was \$20 million higher than the previous annual record of \$1.42 billion set in 2011.







### **State**

In calendar year 2018, the combined 8.1 percent State Wagering Taxes paid by the three Detroit casino licensees and deposited in the School Aid Fund totaled \$116,972,082.

## **City of Detroit**

- In calendar year 2018, the combined 10.9 percent City of Detroit Wagering Taxes paid by the three Detroit casino licensees totaled \$182,937,021.
  - Currently, this represents approximately 16% of the City of Detroit's budget.
  - The Detroit casinos also have development agreements with the city of Detroit that require an additional 1 percent tax to be paid when the casino's adjusted gross revenue reaches \$400 million in adjusted gross revenue for a calendar year. The additional 1% tax exceeds what is required by the Act.



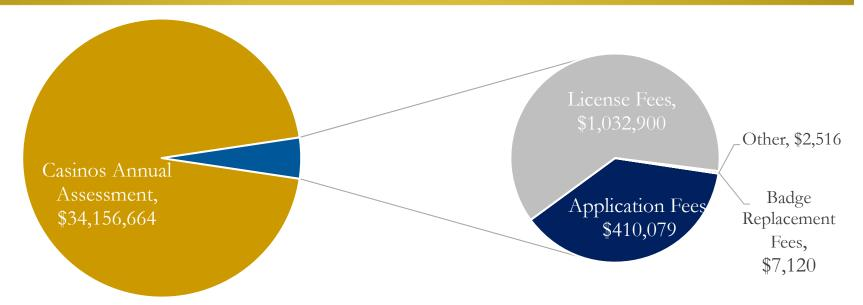
## **Indian Gaming Revenue Sharing Payments**

| Tribe  | Compact Year | Percentage of Net Win<br>to Local Gov't | 2017 Amount   | Percentage of Net Win<br>to MEDC/MSF* | 2017 Amount   |
|--|--------------|---|---------------|---------------------------------------|---------------|
| Bay Mills Indian Community                                 | 1993         | 2%                                      | \$ 449,179    | 0%                                    | \$ -          |
| Grand Traverse Band of Ottawa and Chippewa Indians         | 1993         | 2%                                      | \$ 1,606,414  | 0%                                    | \$ -          |
| Hannahville Indian Community                               | 1993         | 2%                                      | \$ 1,066,903  | 2-8%                                  | \$ 570,009    |
| Keweenaw Bay Indian Community                              | 1993         | 2%                                      | \$ 549,288    | 8%                                    | \$ 2,197,152  |
| Lac Vieux Desert Band of Lake Superior Chippewa<br>Indians | 1993         | 2%                                      | \$ 303,514    | 0%                                    | \$ -          |
| Saginaw Chippewa Indian Tribe                              | 1993         | 2%                                      | \$ 5,863,508  | 0%                                    | \$ -          |
| Sault Ste. Marie Tribe of Chippewa Indians                 | 1993         | 2%                                      | \$ 1,575,177  | 0%                                    | \$ -          |
| Little River Band of Ottawa Indians                        | 1998         | 2%                                      | \$ 1,665,457  | 6%                                    | \$ 4,996,373  |
| Little Traverse Bay Bands of Odawa Indians                 | 1998         | 2%                                      | \$ 973,182    | 6%                                    | \$ 2,777,952  |
| Nottawaseppi Huron Band of the Potawatomi                  | 1998         | 2%                                      | \$ 5,656,690  | 4-8%                                  | \$ 18,126,760 |
| Pokagon Band of Potawatomi Indians                         | 1998         | 2%                                      | \$ 6,178,492  | 6-8%                                  | \$ 20,196,107 |
| Match-E-Be-Nash-She-Wish Band of Pottawatomi<br>Indians    | 2007         | 2%                                      | \$ 3,861,464  | 8-12%                                 | \$ 8,476,076  |
| Total  |              |   | \$ 29,749,268 |                                       | \$ 57,340,429 |

<sup>\*</sup>MEDC and MSF totals reported by the Tribe's fiscal year.



## **Funding Operations**



#### State Services Fee Fund (SSFF)

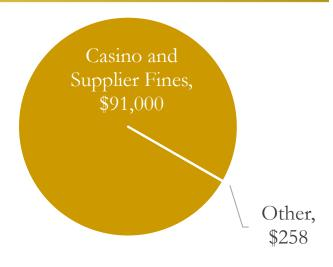
- Total revenue in the SSFF for fiscal year 2018 was \$35,609,279.
- The Act authorizes the following (432.212a):
  - Each casino licensee must pay equal to 1/3 of \$25,000,000 adjusted annually by multiplying the previous year's assessment by the Detroit Consumer Price Index.
  - Application fees to fund the cost of conducting required background investigations for casino, supplier, and occupational licenses.
  - The collection of initial issuance and subsequent renewal of casino, supplier, and occupational licenses. This also includes vendor exemptions.
  - · Other authorized fees and reimbursement of costs.



## **Funding Operations**







#### Casino Gambling Agreements Fund (Indian Gaming)

Tribal-State Gaming Compacts outline that the Tribe shall make annual payments to the State to fund the costs incurred carrying out functions authorized by the terms of the compacts.

## Laboratory Fees Fund (Gaming Lab)

The manufacturer or distributor of equipment and gaming devices is required to pay the cost of testing. (Administrative Rule 432.1842)

## State Casino Gaming Fund

All fees, fines, and charges imposed by the State shall be deposited in this fund, except where indicated to deposit elsewhere. (432.212)



#### MGCB Overview

## Fiscal Year 2020 Executive Budget Recommendation

|  | FY 2020      | FY 2019      | Increase<br>(Decrease) |
|--|--------------|--------------|------------------------|
| <ul> <li>Casino Gaming Control Administration (133.0 FTE)</li> <li>Includes 34 MSP and 10.5 AG staff</li> <li>Includes \$1,040,000 to DHHS for the Domestic Violence and Treatment Prevention Board</li> <li>Includes \$960,000 to DHHS for Compulsive Gambling Prevention Fund</li> </ul> | \$26,833,000 | \$26,604,600 | \$228,400              |
| Information Technology Services and Projects   | 2,585,500    | 2,556,400    | 29,100                 |
| Michigan Gaming Control Board<br>(5 Board Members)   | 50,000       | 50,000       | 0                      |
| Office of Racing Commissioner (10.0 FTE)   | 2,060,500    | 2,052,100    | 8,400                  |
| Casino Gaming:   | \$31,529,000 | \$31,263,100 | \$265,900              |

- Overall increase of \$265,900 is all for economic increases.
- Boilerplate Sec. 979 provides funding for millionaire party from State Lottery Fund not to exceed \$3 million.
- Note: No General Fund money or casino tax money is used to fund the Casino Gaming budget.

